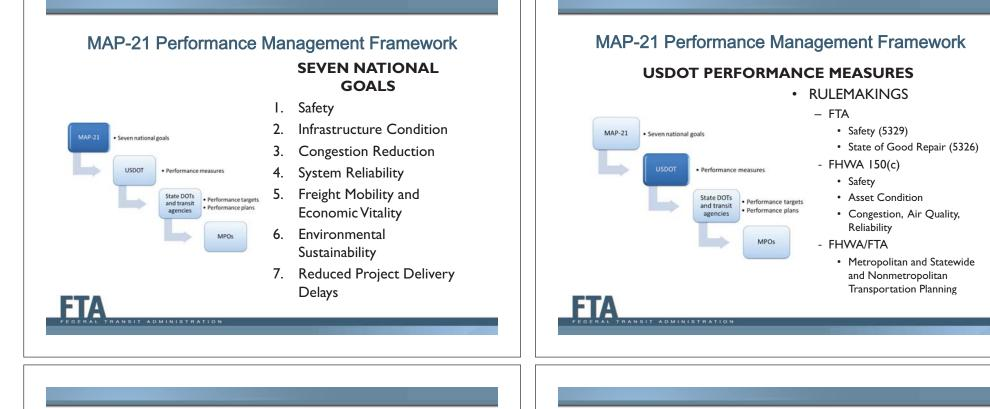


https://www.transit.dot.gov/sites/fta.dot.gov/files/FTA_Performance%20Based%20Planning%20Framework.pdf



MAP-21

Seven national goal

USDOT

Performance measure

ADMINISTRATIO

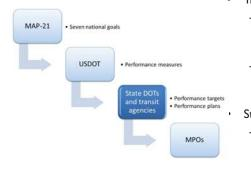
Performance targets

MPOS

mance plan

MAP-21 Performance Management Framework

State DOT and Transit Agency Performance Targets



- Transit Agencies (FTA Grantees)
 - Establish SGR performance targets not later than 3 months after TAM Rule
 - Establish Safety performance targets I year after the Agency Safety Plan Final Rule State DOTs
 - Establish performance targets not later than I year after I 50(c) measures established

MAP-21 Performance Management Framework

PERFORMANCE PLANS

- FTA Grantees
 - Transit Asset Management (TAM) Plan
 - Public Transportation Agency Safety Plan
 - FHWA Grantees (Title 23)
 - State Highway Safety Improvement Plan
 - State NHS Asset Management Plan
 - Congestion Management Plan (TMA> 1 million)
 - State Freight Plan (optional)

MAP-21 Performance Management Framework

MPOs Integrate State and Transit Agency Plans



ANSIT ADMINISTRATIO

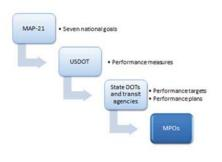
- Either directly or by reference
- Goals, objectives, performance measures, and targets
- Includes
 - transit agency safety plan
 - transit asset management plan

9

Ш

MAP-21 Performance Management Framework

MPO PERFORMANCE TARGETS

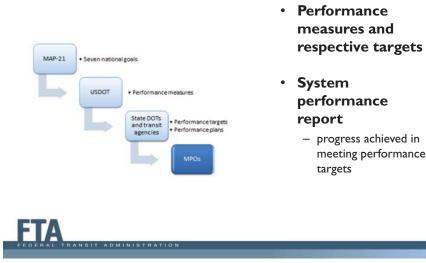


ANSIT ADMINISTRATIO

- Establish performance targets within 180 days after State and public transportation providers establish performance targets
- Coordinate with providers of public transportation to select SGR and safety targets
- Coordinate with State to select 150(c) targets

MAP-21 Performance Management Framework

Metropolitan Transportation Plan



MAP-21 Performance Management Framework

Transportation Improvement Program

- MAP-21 Seven national goals USDOT • Performance measures State DOTs and transit agencies • Performance targets and transit • Performance plans
- Projects consistent with MTP
- Reflects MTP investment priorities
- Make progress toward achieving performance targets
- Links investment priorities to performance targets

	erformance Management	Analyzing Assets				
D. Pe			Category	Assessing Condition	Performance Targets	Measure
			Equipment	■Age based	 Only <u>non-revenue</u> service vehicles 	%
			Rolling Stock	■Age based	 Only revenue vehicles by vehicle class/mode 	%
			Infrastructure	 Only infrastructure with direct capital responsibility 	 Only <u>fixed rail</u> guideway, track, signals, and systems 	%
			Facilities	 Only facilities with direct capital responsibility (not bus shelters) 	• <u>Maintenance and</u> <u>Administrative</u> and <u>Passenger Stations and</u> <u>Parking Facilities</u>	TERM
FTA	Final Rule: Performance Management	F	TA	Final	Rule: Performance Management 🍨 🍨 🍨 🔹	38

 Targets for Performance Measures Set targets annually for each asset class Supported by data Most recent condition data Reasonable financial projections Targets for Group Plans apply to the group as a whole Reported annually to National Transit Database (NTD) 	 Useful Life Benchmark (ULB) ULB ≠ Useful life for FTA grant programs Useful Life Benchmark is defined as the expected lifecycle of a capital asset for a particular Transit Provider's operating environment, or the acceptable period of use in service for a particular Transit Provider's operating environment. ULB takes into account a provider's unique operating environment (i.e. geography, service frequency, etc.)
 www.transit.dot.gov/ntd/ntd-asset-inventory- modules-and-information 	 There are default ULB values, but agencies are welcome to develop their own
Final Rule: Performance Management 39	Final Rule: Performance Management

Sample Default ULBs

Revenue Vehicle Type		Default Useful Life Benchmark	Useful Life in Grant Programs
Automated Guideway Vehicle (AG)		31	12
Bus (BU)		14	12
Cutaway Bus (CU)		10	10
Ferryboat (FB)		42	25
Heavy Rail Passenger Car (HR)		31	30
Light Rail Vehicle (LR)		31	25
Commuter Rail Locomotive (RL)		39	30
Trolleybus (TB)		14	12
Van (VN)		8	7
ТА	Final Rule:	Performance Managemen	

Performance Measures

- Equipment Age
 - Percentage of vehicles that have met or exceeded their Useful Life Benchmark (ULB)
- Rolling Stock Age
 - Percentage of revenue vehicles within a particular asset class that have met or exceeded their ULB
- Infrastructure Performance
 - Percentage of track segments with performance restrictions by class
- Facilities Condition

FTA

 Percentage of facilities with a condition rating below 3.0 on the FTA Transit Economic Requirements Model (TERM) scale (1=Poor to 5=Excellent)

Final Rule: Performance Management