
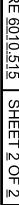
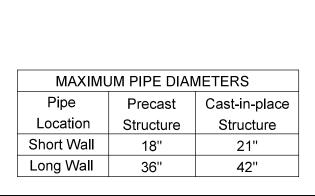


- 1 Provide two #4 hoop bars at all pipe openings.
- 2 Cast-in-place base shown. If base is precast integral with walls, the footprint of the base is not required to extend beyond the outer edge of the walls.
- 3 12 inch minimum wall height above all pipes.
- If required by casting manufacturer, provide support beam under all frame joints. Modify structure walls as required to provide pocket for beam.



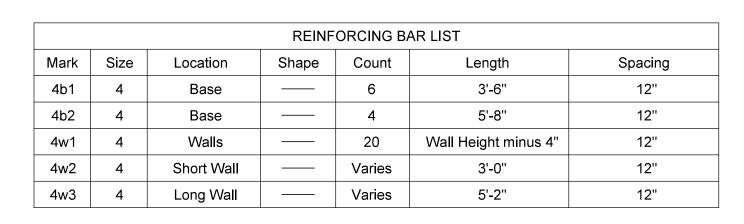




Depth (8'-0" max.)

Concrete Fillet

Base



12" min.

6" min.

Long Wall

4'-6"

5'-6"

SECTION B-B

Optional Construction

4w2

4w1

8" min.

Joint (typ.)

Wall Height

8" min. Class I

Bedding Material

- Provide two #4 hoop bars at all pipe openings.
- Cast-in-place base shown. If base is precast integral with walls, the footprint of the base is not required to extend beyond the outer edge of the walls.
- 12 inch minimum wall height above all pipes.
- If required by casting manufacturer, provide support beam under all frame joints. Modify structure walls as required to provide pocket for beam.

