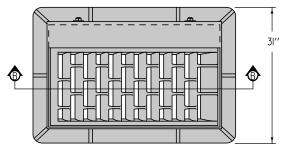
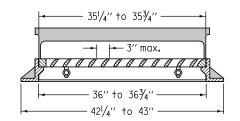


TYPE R (2) Curb Inlet Grate (Minimum open area 180 in²)

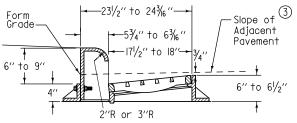




PLAN

- Flow

SECTION B-B



TYPICAL SECTION

- For use at curb drops for driveways, Use only when specified in the contract documents.
- Provide bicycle-safe vane-style grate. At low points, grates with vanes facing both directions of flow are allowed.
- 3 For details of boxout pavement, refer to SW-514.

