

Grading Surface:

Refer to berm slope location table in project plans for locations of A, B, C, W and possible other points.


The cost of removal, stockpiling and placement of macadam stone shall be considered incidental to "Paved Shoulder, P.C. Concrete".

Special shaping.

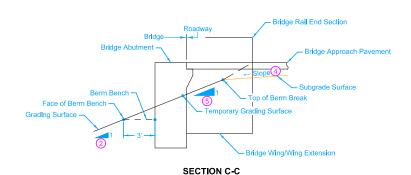
2 Face of Bridge Berm slope may vary and is determined by the A and B points. Slope is normally 2.5:1 or flatter.

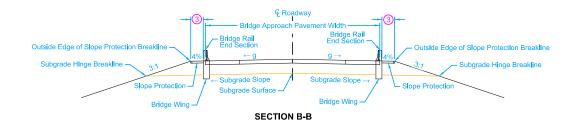
3 Refer to contract documents for limits of the slope protection.

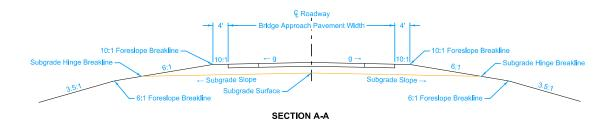
Possible Tabulation: 104-9

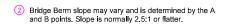


(BARNROOF SECTION)



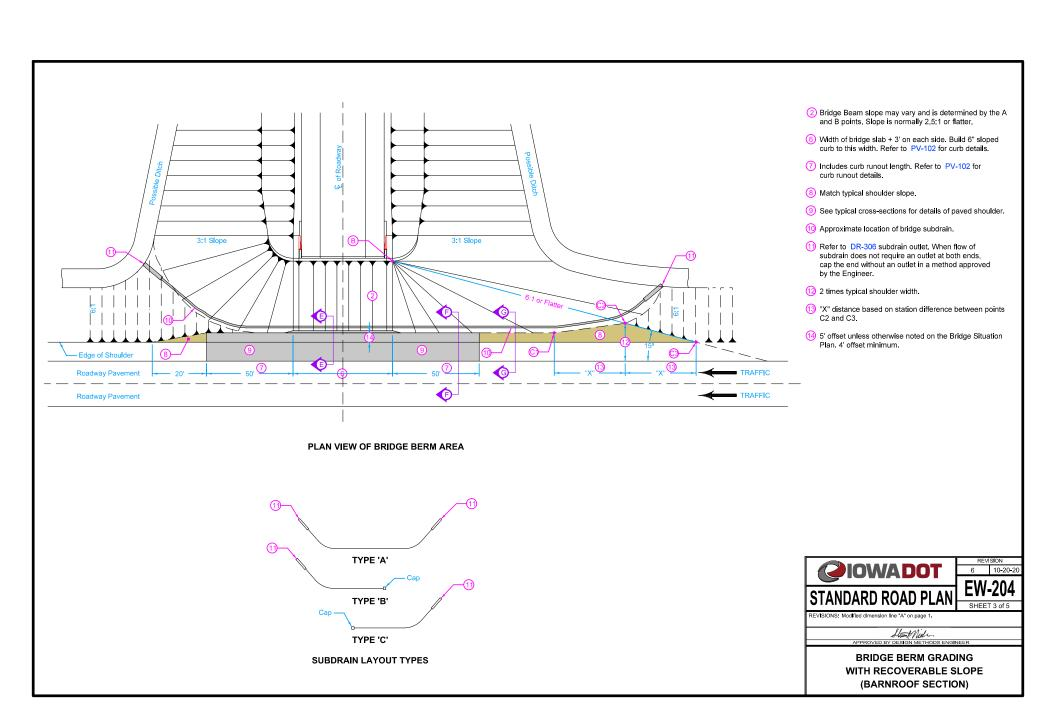


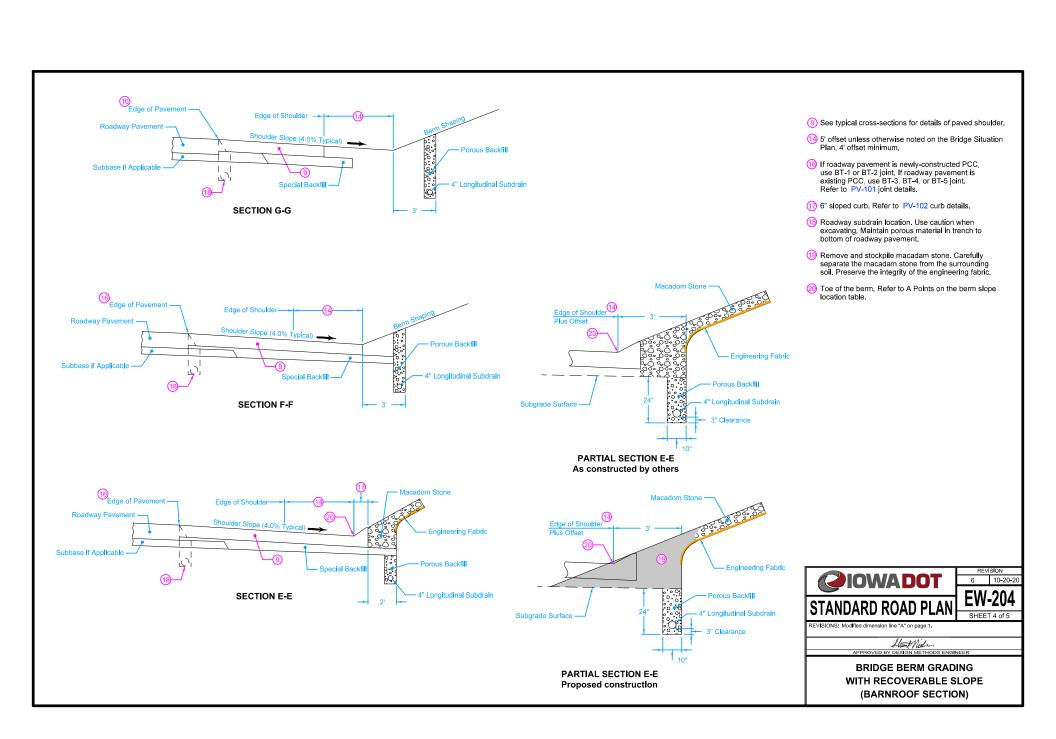




- 3 Refer to contract documents for limits of the slope protection.
- 4 Refer to BR series for longitudinal subgrade slope.
- Temporary grading slope.
- g = pavement cross slope.







-	This image can be viewed in 3D on the the ERL or at our website http://www.iowadot.gov/design/stdrdpln.htm										
										VADOT	6
									STANDARD	ROAD PLAN	SHE