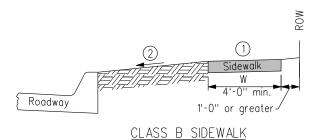
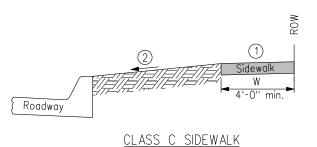


CLASS A SIDEWALK (Sidewalk extends from back of curb to ROW)






- ① Maximum cross slope of sidewalk (including sidewalk through driveway) is 2%.
 - Parking slopes:
 Less than 10 feet wide: 1/4 inch per foot
 Over 10 feet wide: 1/2 inch per foot.

Special grade may be specified in the contract documents.

W = Sidewalk width as specified in the contract documents.



CLASSES OF SIDEWALKS